Crammar Right!

LEVEL

Student Book

Angela Llanas Libby Williams



Pearson

Crammar Right!

LEVEL

Student Book

Angela Llanas Libby Williams



Pearson

Grammar Right! Level A. Student Book Authors: Angela Marian Stansbie, Elizabeth Williams Pearson Educación de México, S.A. de C.V., 2022 ISBN: 978-607-32-5572-1 Area: School Format: 21 × 27 cm Page count: 188

Product Vice President: Juliano De Melo ■ ELT Director: Marjorie Robles ■ Product Manager: Anita Heald ■ Product Developer: Hened Manzur ■ Content Support: Joep van der Werff ■ Proofreading: Ian Gardner ■ Art and Design Coordinator: Juan Manuel Santamaria ■ Layout: Berenice Hinojosa ■ Interior Design: Berenice Hinojosa ■ Cover Design: Eleazar Maldonado / Factor02 ■ Cover Illustrations: Eleazar Maldonado / Factor02, Mónica Alejandra Cahue, Sheila Meissi López Cabeza de Vaca, Shutterstock ■ Illustrations: Mónica Alejandra Cahue, Sheila Meissi López Cabeza de Vaca, Rafaela López, David Octavio Yáñez Rivas ■ Photo Research: Eva Ibarra ■ Photo Credits: Pearson Asset Library (PAL), Shutterstock

Contact: soporte@pearson.com

This adaptation is published by arrangement with Pearson Education Limited

Every effort has been made to trace the copyright holders and we apologize in advance for any unintentional omissions. We would be pleased to insert the appropriate acknowledgment in any subsequent edition of this publication.

© Pearson Educación de México, S.A. de C.V.

First published, 2022

ISBN PRINT BOOK: 978-607-32-5572-1 ISBN E-BOOK: 978-607-32-5573-8

Impreso en México. Printed in Mexico.

1 2 3 4 5 6 7 8 9 0 - 25 24 23 22

D.R. © 2022 por Pearson Educación de México, S.A. de C.V. Avenida Antonio Dovalí Jaime #70 Torre B, Piso 6, Colonia Zedec Ed. Plaza Santa Fe Delegación Álvaro Obregón, México, Ciudad de México, C. P. 01210

www.PearsonELT.com



All rights reserved. No part of this publication may be reproduced, stored in a retrieval system, or transmitted in any form or by any means, electronic, mechanical, photocopying, recording, or otherwise, without the prior permission of the publisher.

Pearson Hispanoamérica

Argentina = Belice = Bolivia = Chile = Colombia = Costa Rica = Cuba = República Dominicana = Ecuador = El Salvador = Guatemala Honduras = México = Nicaragua = Panamá = Paraguay = Perú = Uruguay = Venezuela

Dear Student,

Welcome to Grammar Right!

Grammar Right! will take you on a journey to discover how grammar is present in our everyday lives. It is everywhere: we use it at home, in school, in our social life, even in games; it is the core of any language!

Grammar Right! is filled with lessons that present engaging topics that will stimulate your imagination and will help you learn grammar in an easier, fun way. You will notice how grammar helps you to become a better speaker, listener, writer, and reader.

Grammar Right! is a great start on this journey to learn English.

Warmly,

Ricardo Hernández Gómez

ELT-School Learning Services Manager & Master Trainer

Contents

Lesson 1

6 Greetings / Farewells / Introductions

<u>Lesson 2</u>

12 Subject pronouns and Present of *Be*

<u>Lesson 3</u>

18 Articles: A / An / The

Lesson 4

24 Review

<u>Lesson 5</u>

26 This / These

Lesson 6 32 Possession: *His, Her, Its*

Lesson 7 38 Demonstratives: *That, Those*

<u>Lesson 8</u>

44 Review



Lesson 946 Verb *Be: Yes / No* questions

Lesson 10 52 Who: Questions and Answers

Lesson 11 58 Verb *Be*: negative

Lesson 12 64 Review

Lesson 1366 Prepositions of Place

Lesson 14 72 Questions: Where is / Where are

Lesson 15 78 There is / There are

Lesson 16 84 Review

Lesson 17

86 Imperatives: Instructions, Commands

Lesson 18

92 Can

Lesson 19

98 *Can:* Affirmative, Negative, *Yes / No* questions

Lesson 20 104 Review

Lesson 21

106 Present simple affirmative: *Have*

Lesson 22

112 Present simple affirmative: *Have* and *Like*

Lesson 23

118 Quantity: *a, an, some, a lot of*

Lesson 24

124 Review

Lesson 25

126 Verb *Have*: Affirmative, Negative

Lesson 26

132 Present simple negative: *does not (doesn't)*

Lesson 27

138 Present simple negative: *don't / doesn't*

Lesson 28

144 Review



Lesson 29 146 There is / There are

Lesson 30

152 Present simple affirmative: regular verbs

Lesson 31

158 Present simple affirmative and negative: regular verbs

<u>Lesson 32</u>

164 Review

Lesson 33

166 Questions: *Do / Don't*

Lesson 34

172 Questions: *Do / Don't;* Short answers

Lesson 35

178 Questions: What / Where / When

<u>Lesson 36</u>

184 Review

How Do You Greet People?

Grammar

Greetings and introductions

Value: Politeness

GSF

Lesso

25 Reading: Can understand a few simple phrases related to familiar, everyday activities.

26 Speaking: Can establish basic social contacts with simple, polite greetings and farewells.

24 Writing: Can spell a range of common words (e.g. names, greetings).



1 Look at the pictures. Which people are saying hello? Which are saying goodbye?



Bus driver:	<u>Hello.</u> What's your name?		
Annie:	My name's Annie and this is my		
	brother, Lou.		
Bus driver:	Hello, Annie; hello, Lou.		
Lou:	Hi.		
Bus driver:	Good morning. Your name, please?		
Bob:	Good morning. I am Bob and this is		
	my mom, Mrs. Clark.		

Think Right!

How do you use your hands to say hello or goodbye to someone?





Bus driver: Hello, Bob. Hello, Mrs. Clark. Everybody: Bye! See you later! Bus driver: Goodbye!


Read the conversations and <u>underline</u> the "hello" and "goodbye" words. Which phrase introduces someone?

Learn Right!

Greetings

Good morning. more formal



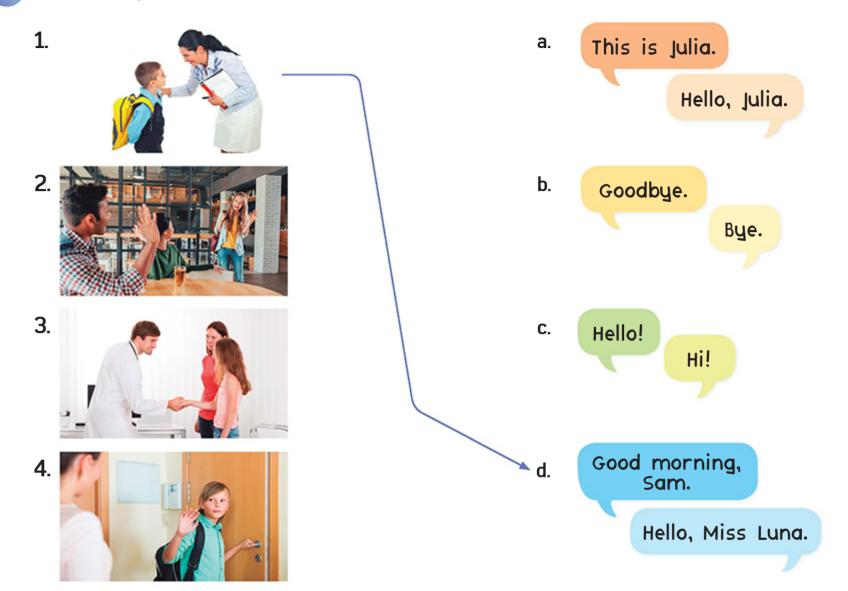


FarewellsImage: Second S

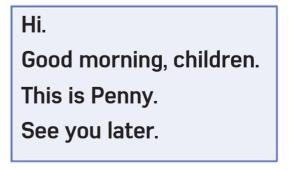



Do it Right!

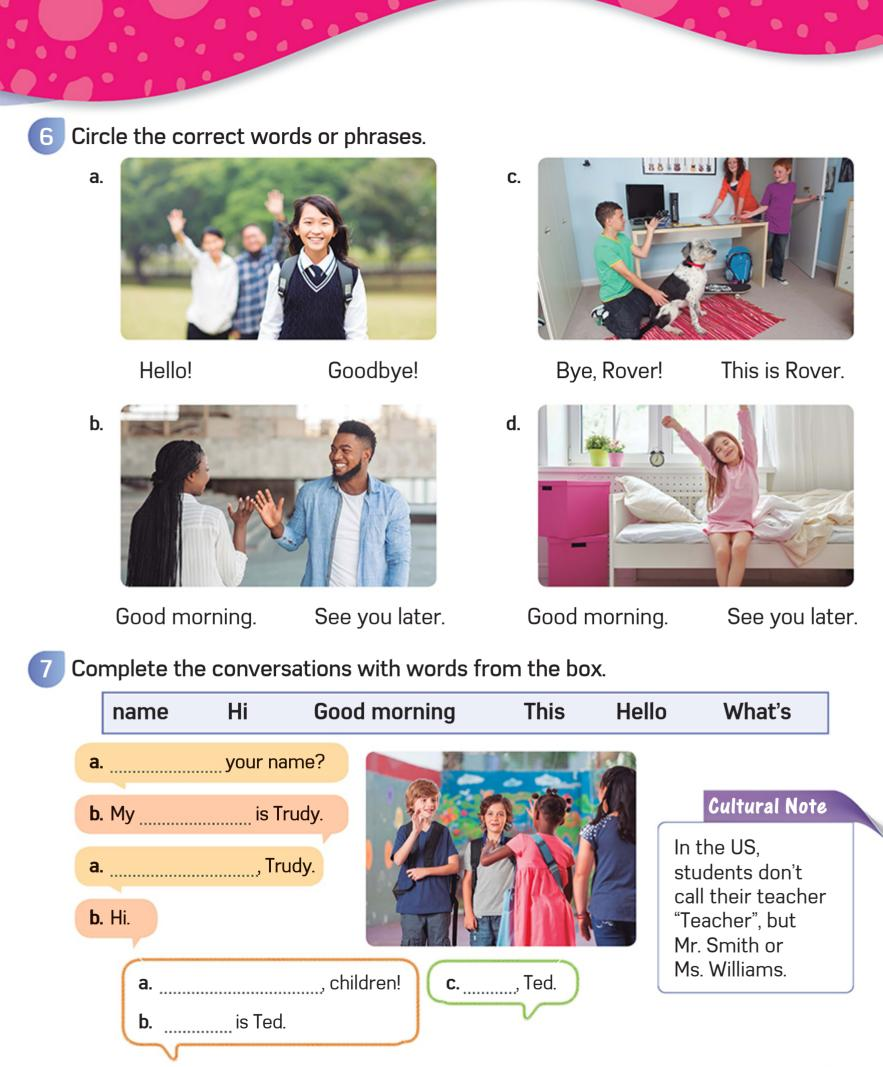
Match the pictures with the conversations.



- 4 Read the conversations with a partner.
- 5 Choose one expression and draw it in the box.









Number the conversations in the correct order.

My name's Jake and this is Emma.

Hello.

Hello, Jake. Hi, Emma.

Hi. What's your name?





Goodbye, Daddy.


Good morning, Christy. Say bye to your dad.

Bye, Christy! See you later.

Good morning, Ms. Robins.

9 Practice the conversations with a partner.

10 Draw a *hello* or a *goodbye* picture. Write some words for the conversation.





11 Look at the picture. With a partner, write the conversation. Act it out.



12 Write words and phrases for each category.



Are Your Friends the Same as You?

Grammar

ess0

Subject pronouns and present of *be* (*am, is, are*)

Value: Empathy

GSE

22 Reading: Can understand simple contractions (e.g. *l'm, he's, we're*).

27 Speaking: Can ask simple questions about other people (e.g. their name, age, where they live, things they have).

17 Writing: Can write basic personal information (e.g. name, age) with support.

Think Right!

Look at the illustration. Do you help your friends? When?

(1

Read the text below and find out:

Who needs extra help?

How old is he?



Simon is very happy because he is in the swimming pool. There are other children and they are happy, too. Mr. Martin is the teacher.

"I need your ages," says Mr. Martin.

"Susan, how old are you?"

"I am seven years old," says Susan.

"Ceci", says Mr. Martin. "How old are you? Ceci? Ceci!"

"She is ten years old,",answers Simon. "She is with my twin brothers."

"How old are they?"

"They are six years old."

"Thank you, Simon," says Mr. Martin. "And how old are you?"

"I am eight."

"OK! Into the swimming pool!" says the teacher.

2 Read the text again. Circle the words we use when we don't say names. <u>Underline</u> the verbs that go with the words.

Learn Right!

Subject pronouns and present of Be

6-	l am	six.	
	You are	five.	
	He is	seven.	To and the second
	She is	ten.	The second
	lt is	two.	
	We are	eight.	
	You are	nine.	
	They are	three.	

When we speak and when we write, we can use contractions.

I'm ten.It's six.You're four.You're nine.He's three.We're seven.She's five.They're one.

The **verb** comes before the **pronoun** in questions.

Grammar Coach

Notice the questions:

How old are you? How old is she? How old are they?

Do it Right! Read and circle the correct word. T is am are She / He / It is am are You / We / They is am are Read and match. You are lt's She's lam He's It is He is You're We're She is They are They're ľm We are Complete the sentences. **Cultural Note**

In some countries,

children give all classmates a treat when it's their birthday.

- **a.** The children and Mr. Martin ______ at a party.
- **b.** This is Susan. _____ seven.
- c. Ceci is with the twins. ten.
- **d.** Look at the twins! ______ six.
- e. My name's Simon. Today is my birthday. _____ eight years old.

Unscramble the questions.

a. old / How / you / are / ?

l'm thirteen. **b.** he / is / old / How / ? He's eleven. **c.** they / old / are / How / ?

d. old / How / is / pet / your / ?

.....

s / per / your / :

are

lt's three.

They're fourteen.



7 Complete the story with words from the box.

is am

.....

This Mrs. Wilson. Look at the dogs!

What _____ their names?

Their names Bobby and Patch.

How old _____ they?

Bobby _____ nine and Patch _____

eight years old.

How old Mrs. Wilson?

She one hundred years old!

She _____ my friend.

I _____ her friend.

We are friends!

Read and match.

- 1. How old is the dog?
- 2. How old is Mrs. Wilson?
- 3. How old are the twins?
- 4. How old are you?
- 5. How old is Simon?
- 9 Circle the correct options.
 - a. Bella is a Princess.
 - **b.** How old are the rabbits?
 - **c.** Look at the elephant.
 - d. How old are you?
 - **e.** It's my birthday today.

10 Complete the story.

This Boris. is two and I years old. My name Rose. Boris my pet. best friends.

- **a.** She's 100.
- **b.** It's three.
- **c.** l'm_____.
- d. They're six.
- e. He's ten.

He / She is eighteen.
They / We are two.
It / They is five.
We / I are seven.
She / I am six.



1 Complete the conversation.



Girl:	Hello.	Jenny.
	What's your	?
Boy:		Billy.
Girl:	How old	you?
Boy:	te	n.