



CLASSROOM PRESENTATION TOOL





CLASSROOM PRESENTATION TOOL

1





198 Madison Avenue New York, NY 10016 USA

Great Clarendon Street, Oxford, OX2 6DP, United Kingdom

Oxford University Press is a department of the University of Oxford. It furthers the University's objective of excellence in research, scholarship, and education by publishing worldwide. Oxford is a registered trade mark of Oxford University Press in the UK and in certain other countries

© Oxford University Press 2020

The moral rights of the author have been asserted e-Book Edition ISBN: 978 o 19 406091 2 First published in 2020

No copying or file sharing

This digital publication is protected by international copyright laws. No part of this digital publication may be reproduced, modified, adapted, stored in a retrieval system, or transmitted, in any form or by any means, to any other person or company without the prior permission in writing of Oxford University Press, or as expressly permitted by law. Enquiries concerning reproduction outside the scope of the above should be sent to the ELT Rights Department, Oxford University Press, at the address above You must not modify, adapt, copy, store, transfer or circulate the contents of this publication under any other branding or as part of any other product. You may not print out material for any commercial purpose or resale Any websites referred to in this publication are in the public domain and their addresses are provided by Oxford University Press for information only. Oxford University Press disclaims all and any responsibility for the content of such websites

ACKNOWLEDGMENTS

Illustrations by: Kathy Baxendale p.26; Harry Briggs pp.39, 58; Dermot Flynn p.50; Monica Laita/AA Reps Inc. pp.85, 97; Donghyun Lim p.46; Geo Parkin/ AAARep pp.16, 19, 36, 67, 70; Gavin Reece/New Division pp.30, 64; Ben Shannon p.76; Joseph Taylor pp.2, 33, 88, 89, 101; Graham White pp.93, 105. The Publishers would like to thank the following for their kind permission to reproduce photographs and other copyright material:

123rf: pp.9 (Lucas/dolgachov), 15 (blue print), 44 (casual woman/nyul); **Alamy:** pp.8 (La La land film still/Everett Collection Inc), (film still from Avengers Endgame/Collection Christophel), 9 (Ying/YAY Media AS), (Lina/ Jürgen Fälchle), 10 (Female singer/Kzenon), 13 (1/Dan Grytsku), 15 (handcuffs/ michael smith), (cleaning equipment/Sandra van der Steen), 16 (curry/Natalia Klenova), 20 (street food stalls/Keitma), (Banh mi/Purestock), (ceviche/Janmarie 37), 22 (tent/Givaga), 24 (hiker/FS-Stock), 27 (surfer/Steve Vidler), (ice skater/ F1online digitale Bildagentur GmbH), 32 (teenager reading book/MBI), 34 (selfie in art gallery/B.O'Kane), 41 (neon lights on buildings/Ian Dagnall), (fireworks over bridge/Prasit Rodphan), 44 (casual man/Tetra Images), 48 (clothes market Mexico/Cathyrose Melloan), 49 (two fashionable women/ Mauro Del Signore), (evening smart clothing/Vadym Drobot), 53 (B/Dmytro Zinkevych), 54 (B/Aleksandr Davydov), (C/Inner Vision Pro), (D/edhar yuralaits), (F/Mykola Kravchenko), 56 (cathedral/eye35), (market/Stefano Politi Markovina), (museum/Didier ZYLBERYNG), 59 (3/Image Professionals GmbH), 67 (1/David R. Frazier Photolibrary, Inc.), 75 (Acropolis/Sorin Colac), 78 (subway platform/AGF Srl), 80 (Katy/Teodor Lazarev), 81 (3/mauritius images GmbH), (4/robertharding), 84 (1/PictureLux/The Hollywood Archive), (3/ Imaginechina Limited), (4/cheshire snapper), 87 (Sara/Daniel Ernst), 90 (t-shirt with message/Art Directors & TRIP), (man in suit/Arnel Manalang), 91 (friends around laptop/Liliia Shakirova), (friends having meal/Jack Frog), 92 (cherry blossom/Prasit Rodphan), 94 (couple taking selfie/Roman Lacheev), 95 (Marcelo/Michael Spring), (Qatar/Gavin Hellier), (Steve/Cavan Images), (Li Wei/ Cultura Creative Ltd), (Ho Chi Minh City/Fabrizio Troiani), 96 (1/PictureLux/ The Hollywood Archive), (3/Imaginechina Limited), (4/cheshire snapper), 98 (1/ anne murphy), (3/liv friis-larsen), (6/Vik), 99 (Sara/Daniel Ernst), 102 (t-shirt with message/Art Directors & TRIP), (man in suit/Arnel Manalang), 103 (friends around laptop/Liliia Shakirova), (friends having meal/Jack Frog), 104 (cherry blossom/Prasit Rodphan), 106 (couple taking selfie/Roman Lacheev), 107 (Marcelo/Michael Spring), (Qatar/Gavin Hellier), (Steve/Cavan Images), (Li Wei/ Cultura Creative Ltd), (Ho Chi Minh City/Fabrizio Troiani), 109 (street food market/sanga park), 111 (Sam/Stefano Cavoretto), 112 (Antwerp/Fabrizio Troiani), 113 (deer in park/Nicola Ferrari); **Getty Images:** Cover: (Smiling handsome Asian man/Kritchanut), Friends using digital tablet/Arno Images), (Green creative desktop/cyano66); pp.13 (4/vm), 14 (male librarian/Hill Street Studios), (teenagers in movie theatre/Rich Legg), (waitress in diner/Hill Street Studios/Blend Images/Corbis), 21 (kimchi/IMAGEMORE Co.,Ltd), (tacos/ Annabelle Break), (curry and rice/David Murray and Jules Selmes), 23 (male chef/Tetra Images-Jetta Productions/Walter Hodges), 24 (basketball player/ moodboard), (swimmer/Johner Images), (runner/visionchina), 27 (bowler/ andresr), 34 (selfie with kangaroo/Jules Ingall), (selfie from high building/Petri Artturi Asikainen), 43 (Central Park/Stacey Bramhall), 44 (business woman/ Maridav), (business man/Jun Takahashi), 46 (woman trying on jeans/Fuse), 47 (3/Monty Rakusen/cultura/Corbis), (4/Hugh Sitton), 48 (US consignment store/ Helen King), 49 (Japanese fashion/Jupiterimages), 50 (group selfie/Nick David),

53 (C/Image Source), (D/Tony Anderson), 54 (A/martin-dm), (E/Eric Raptosh

Photography), 55 (friends playing basketball/Thomas Barwick), 60 (Blue mosque/Haykal), 61 (glacier/guenterguni), (trail riding/tunart), 63 (Juan/Image Source), (Mila/guvendemir), (Eun/RyanKing999), 92 (Sydney Harbour/Steven Siewert/The Sydney Morning Herald/Fairfax Media), 104 (Sydney Harbour/ Steven Siewert/The Sydney Morning Herald/Fairfax Media); Newscom: p.74 (plane in jungle/Splash News), (plane porch/Splash News), (plane bedroom/ Splash News); **OUP:** pp.4 (world globe/shutterstock), 9 (Tom), (Emma/ shutterstock), 9 (map of world), 10 (Female pilot/Shutterstock), (Male police officer/shutterstock), (Female doctor/shutterstock), (Male actor/shutterstock), 15 (airplane/shutterstock), (stethoscope/shutterstock), 22 (drone/shutterstock), 56 (panda/Shutterstock), (park), 59 -2, (4/shutterstock), 61 (whale/ shutterstock), 67 (2/shutterstock), 73 (4/shutterstock), 75 (beach/shutterstock), 79 (historic tram car/Shutterstock/Andrey Bayda), 86, -3, 87 (Colin), 98-2, -5, 99 (Colin); Shutterstock: pp.7 (teacher and class/Monkey Business Images), (caucasian female/Koldunov), (asian female/Selenophile), (hispanic male/ESB Basic), 8 (Emma Stone headshot/Stewart Cook), (Chris Hemsworth film still/ Jordan Strauss), 9 (Sofia/Daniel M Ernst), (Minjun/Creativa Images), (Carlos/ cheapbooks), 10 (hard hat/Alex Staroseltsev), (Male musician/Africa Studio), (Female teacher/wavebreakmedia), (Male architect/goodluz), (Female journalist /2p2play), (Male chef/wavebreakmedia), 13 (2/AJR_photo), (3/ StudioByTheSea), 14 (female student in library/arek_malang), 15 (video camera/ivSky), (pen and notebook/Ruslan Galiullin), (clapboard and film reel/ Serge Ka), 18 (Richard/AJR_photo), (Anita/El Nariz), 20 (food trucks/Arina P Habich), 21 (olives/nexus 7), (paella/Iryna Denysova), (spaghetti/Joe Gough), (cheeseburger/Binh Thanh Bui), (sushi/Kwangmoozaa), (fish and chips/Richard Griffin), (dumplings/ytyoung), (pad thai/Kriengsuk Prasroetsung), (pão de queijo/Alexander Bark), 22 (vr camera/Alexey Layeroff), (helicopter/Photos SS), 24 (dumbbells/creativetan), (cyclist/Sergiy Zavgorodny), (martial artist/Markus Gann), (soccer player/3 song photography), (tennis player/PabloBenii), (baseball player/Sirtavelalot), 26 (runner stretching/Marcos Mesa Sam Wordley), 27 (horse rider/Click and Photo), 28 (Giannis Antetokounmpo/ Yorgos Karahalis/AP), 29 (gym bag/Africa Studio), 30 (tablet screen/Poring Studio), (tablet frame/cobalt88), 34 (selfie with bridge/Supavadee butradee), 36 (clock/Dima Sobko), 38 (teenager with cold/Studio KIWI), 40 (The Parrots/ Times Newspaper), 41 (beach/HelloRF Zcool), 44 (yellow scarf/mimo), 47 (1/ leungchopan), (2/India Picture), 48 (colorful cloths/steve100), (clothes shop Seoul/Bargrin Egor), 49 (woman and clothes rail/GolF2532), 50 (street scene/ Ryan DeBerardinis), (phone template/Valentin Valkov), (sky/sumroeng chinnapan), 53 (A/MintImages), 56 (zoo/Tetyana Kokhanets), (bridge, distinctive and iconic/Fadhilah Saharain), (mosque/Dmitrii D), (statue/chava3), 59 (1/Kevin Hellon), 60 (Grand Bazaar/photo.ua), (Topkapi palace/Ray Tang), 61 (skiing/Ericsmandes), (wildlife/Pablo Rodriguez Merkel), 64 (coffee cup/ Eduardo Rocha), (coffee foam/Venus Kaewyoo), 67 (3/byvalet), (4/James Kirkikis), 68 (Changi airport/DerekTeo), (rain vortex/Thongden Studio), (walking net/DerekTeo), 69 (Seattle/Anton Foltin), 70 (bag/CoolPhotoGirl), 73 (1/Boxyray), (2/Jc valenzuela), (3/Taiga), 75 (campsite/Jacky Photographer), 76 (car/Rawpixel.com), 79 (1/DenArchitect), (2/CHRISTOPHE PETIT TESSON/EPA-EFE), (3/Leonid Andronov), 80 (driverless car/metamorworks), 81 (1/Antonio Salaverry), (2/John Silver), (girl catching bus/Ollyy), 83 (festival goers/ Halfpoint), 84 (2/Michael Zemanek/BPI), (5/Beretta/Sims), (6/Matt Baron), 86 (2/ Tetiana Shumbasova), (4/Bartosz Luczak), (5/Tatiana Volgutova), (6/New Africa), (7/PicProductionMD), (8/New Africa), 87 (Jung-hwa/fizkes), (Gabriel/AJR photo), (Gerry and Helen/SpeedKingz), (Kim and Max/Monkey Business Images), 90 (plain t-shirt/Picsfive), (smart jeans/Stockerz), (ripped jeans/ Stockerz), (sneakers/ConstantinosZ), (smart shoes/Summer Photographer), (woman in suit/Minerva Studio), 91 (friends taking selfie/DisobeyArt), 94 (aerial view of Rio de Janiero/Marcos Andre), (view of Rio de Janiero coast/ IrenaV), (friends taking selfie/StratfordProductions), (palm trees at sunset/ Gemila), (Hollywood walk of fame/FMilano_Photography), 95 (Osaka/Ghing), (Diana/Sergey Zapotylok), (rainforest/lvalin), (Guadalajara/LukeandKarla. Travel), (Michel/Chaay_Tee), (Angela/AJR_photo), (Guam/Aria.B), 96 (2/Michael Zemanek/BPI), (5/Beretta/Sims), (6/Matt Baron), 98 (4/Anniepunyakorn), (7/ Aleksandrs Samuilovs), (8/GT-Ryojimaru), 99 (Jung-hwa/fizkes), (Gabriel/AJR_ photo), (Gerry and Helen/SpeedKingz), (Kim and Max/Monkey Business Images), 102 (plain t-shirt/Picsfive), (smart jeans/Stockerz), (ripped jeans/ Stockerz), (sneakers/ConstantinosZ) (smart shoes/Summer Photographer), (woman in suit/Minerva Studio), 103 (friends taking selfie/DisobeyArt), 106 (aerial view of Rio de Janiero/Marcos Andre), (view of Rio de Janiero coast/ IrenaV), (friends taking selfie/StratfordProductions), (palm trees at sunset/ Gemila), (Hollywood walk of fame/FMilano_Photography), 107 (Osaka/Ghing), (Diana/Sergey Zapotylok), (rainforest/lvalin), (Guadalajara/LukeandKarla. Travel), (Michel/Chaay_Tee), (Angela/AJR_photo), (Guam/Aria.B), 108 (headshot/ Daniel M Ernst), 111 (Antonia/HBRH), 113 (airport/BasPhoto), (London street and bus/pisaphotography), (museum exterior/shawnwil23), (city bikes/Michele Ursi)



Smart CHOICE

Smart learning-your way, every day.

Welcome to *Smart Choice* Fourth Edition. Here's how you can get more involved in your *Smart Choice* lessons:



PRESS PLAY



Watch and learn with conversation videos that bring everyday English into each unit.



Feel confident in your learning and explore topics and ideas from around the world with **documentary videos.**



Download all videos from *Smart Choice* at **smartchoice4e.oxfordonlinepractice.com** for access in class, at home, and on the move.



GET SPEAKING

OVER TO YOU ACTIVITIES

Have fun learning with new **Over to You** activities! Use the support on the Conversation and Speaking pages to create your own dialogues in English.

SPEAKING AND SMART TALK

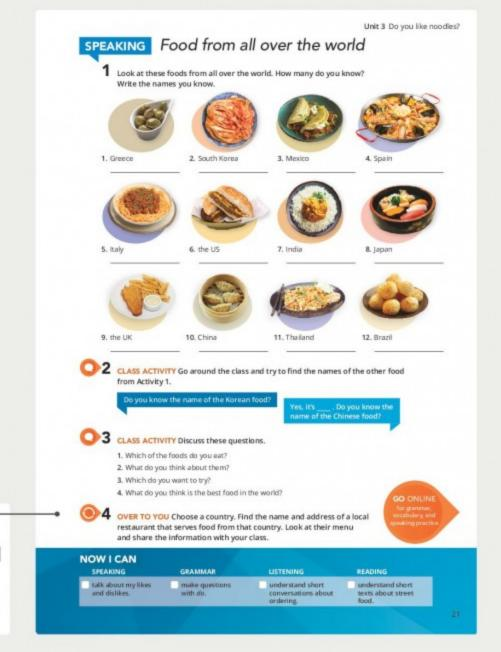
Speaking and **Smart Talk** pages in each unit let you practice what you learn with quizzes, games, and real-life situations.

BONUS UNITS

Practice your speaking skills with activities after each video in the **Bonus Units**.



OVER TO YOU Choose a country. Find the name and address of a local restaurant that serves food from that country. Look at their menu and share the information with your class.



SCOPE AND SEQUENCE

UNIT	VOCABULARY	CONVERSATION	LANGUAGE PRACTICE AND PRONUNCIATION	
Useful classroom language PAGES 2-3	Key phrases for classroom interaction and learning			
O1 Nice to meet you! PAGES 4-9	Countries	Over to you: Introduce your partner.	Grammar: Statements and questions with <i>be</i> Pronunciation: Syllable stress	
O2 What do you do? PAGES 10-15	Jobs	Over to you: Talk about what you and your family do.	Grammar: The simple present Pronunciation: Reduction of do you	
Do you like noodles? PAGES 16-21	Food	Over to you: Choose what you want to eat.	Grammar: The simple present: questions with <i>do</i> Pronunciation: Question intonation	
BONUS Units 1-3 PAGES 22-23	Volcano Adventure Talk about interesting jobs			
O4 How often do you exercise? PAGES 24-29	Sports	Are you going to the gym? Over to you: Ask your partner about the exercise he / she does.	Grammar: Frequency adverbs Pronunciation: Final <i>s</i> sounds	
O5 I'm listening to music. PAGES 30-35	Daily activities	What time is it there? Over to you: Ask your partner what he / she is doing.	Grammar: The present continuous Pronunciation: Reduction of what is and what are	
O6 Where were you yesterday? PAGES 36-41	Problems	Over to you: Tell your partner why you were late.	Grammar: The past tense of <i>be</i> Pronunciation: Pronunciation of <i>t</i> in <i>wasn't</i> and <i>weren't</i>	
BONUS Units 4-6 PAGES 42-43	Shona's Problem Talk about sports you	u enjoy		

LISTENING	READING & WRITING	SPEAKING	NOW I CAN
A teacher and students introduce themselves	Reading: Hollywood stars Writing: A social media post (p. 108)	Where are you from? Smart Talk: Who's that? (p. 84, 96)	 Make an introduction Make statements and questions with be Understand information questions Understand short biographies
People talk about their jobs and where they live	Reading: I'm a student and I have three jobs Writing: A personal information form (p. 108)	The world of work Smart Talk: What do they do? (p. 85, 97)	 Say what I do and where I live Use the simple present Understand short conversations about people Understand short descriptions of jobs
People order food in a restaurant and talk about problems	Reading: Eat on the street! Writing: A tweet about streetfood (p. 109)	Food from all over the world Smart Talk: Does she like fish? (p. 86, 98)	 Talk about my likes and dislikes Make questions with do Understand short conversations about ordering Understand short texts about street food
People talk about their exercise routines	Reading: You want to play in the NBA? Writing: An email from a pen pal (p. 109)	Do you like sports? Smart Talk: How often? (p. 87, 99)	 Talk about habits and routines Use frequency adverbs Understand descriptions of leisure activities Understand descriptions of professional sports.
Phone conversations about what people are doing right now	Reading: When selfies are a bad idea Writing: Messages from a friend (p. 110)	Who are you and who are you with? Smart Talk: What are they doing? (p. 88, 100)	 Talk about what people are doing Use the present continuous Understand descriptions of daily activities Understand rules for taking selfies
People have problems in a city	Reading: Almost the real thing! Writing: A journal about an English class (p. 110)	Where were you? Smart Talk: Where were they? (p. 89, 101)	 Talk about past events Use the past tense of be Understand short conversations about problems Understand an article about a tribute band

SCOPE AND SEQUENCE

UNIT	VOCABULARY	CONVERSATION	LANGUAGE PRACTICE AND PRONUNCIATION
07 Which one is cheaper?	Clothes	Over to you: Choose two things, and ask your partner which	Grammar: Comparative adjectives Pronunciation: Word stress in comparisons
PAGES 44-49 O8 They're very	Appearance and personality	he / she prefers. What does he look like? Over to you: Describe someone you know.	Grammar: Be like and look like Pronunciation: Linking does and is in questions
friendly. PAGES 50-55	Local attractions		Grammar: <i>Can</i> and <i>can't</i>
You can visit the zoo. PAGES 56-61		a vacation Over to you: Choose a city. Tell your partner what he / she can do there.	Pronunciation: Reduction of can
BONUS Units 7-9 PAGES 62-63	Second-hand or T Talk about clothes yo		
10 Is there a coffee shop? PAGES 64-69	Places around town	Asking for directions Over to you: Ask your partner about shops in your city.	Grammar: There is and there are Pronunciation: Word stress in compound nouns
11 I had a good time. PAGES 70-75	Vacation activities	Did you have a good time? Over to you: Ask your partner about his / her vacations.	Grammar: The simple past Pronunciation: Reduction of did you
12 I'm going to go by car. PAGES 76-81	Transport	Where are you going? Over to you: Choose a time. Ask your partner about his / her plans.	Grammar: Be going to + verb Pronunciation: Reduction of going to
BONUS Units 10-12 PAGES 82-83	Getting Around Baralk about vacations		


LISTENING	READING & WRITING	SPEAKING	NOW I CAN
People talk about why their clothes are important to them	Reading: Where can I buy cheap clothes around the world? Writing: A message about clothes (p. 111)	Are clothes important? Smart Talk: Which one do you like? (p. 90, 102)	 Talk about clothes Use comparative adjectives Understand comparisons of different clothes Understand an article about clothes shopping
People describe their family and friends	Reading: My best friends and me Writing: A social media post about you (p. 111)	What's important to you? Smart Talk: My best friend (p. 91, 103)	 Describe appearances and personalities Use be like and look like for descriptions Understand short descriptions of people Understand short descriptions of friends
People describe vacation activities in their cities	Reading: Unique Istanbul Writing: Beyond Brussels (p. 112)	Come visit us! Smart Talk: Don't miss it! (p. 92, 104)	 Talk about tourist sites Use can and can't Understand descriptions of tourist attractions Understand short texts about a famous city.
Tourists ask for help in a city	Reading: Having fun at the airport Writing: An email about a student's city (p. 112)	Come to my city! Smart Talk: Is there a bank? (p. 93, 105)	 Talk about places around cities Use there is and there are Understand conversations about city facilities Understand an article about an airport
People describe their vacation problems	Reading: What can you do with an old airplane? Writing: Tips on visiting London (p. 113)	My best vacation ever! Smart Talk: What did you do there? (p. 94, 106)	 Talk about vacation activities Use the simple past Understand short descriptions of vacations Understand a description of a hotel
An expert talks about eco-friendly city transportation	Reading: Katy's City Life blog Writing: An email about green transport in cities (p. 113)	How do you get around town? Smart Talk: Where are they going to go? (p. 95, 107)	
SMART TALK	WRITING	GRAMMAR	AUDIO SCRIPTS VOCABULARY
Pages 84–107	Pages 108–113	Pages 114–125	Pages 126–135 Pages 136–137

Useful classroom language


VOCABULARY



Listen and repeat.









CONVERSATION



Complete the conversations with the phrases in the box. Then watch and check your answers.

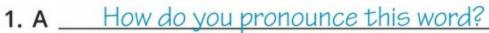
How do you pronounce this word? What does *repeat* mean? Can you repeat that?

How do you say this in English?

Is this correct? What does that mean?

How do you spell it?





B This word? Tablet.

B This is a tablet.



2. A _____

B Keys.

B Sure. Keys.



B It means "say it again."

B R-E-P-E-A-T.



4. A Excuse me.

B Yes, it is. Good work!

A Thank you!



PAIR WORK Practice the conversations with a partner.



Nice to meet you!

SPEAKING Introductions **GRAMMAR** The verb be LISTENING Information questions READING **Biographies**

WARM UP

How do

you greet

someone?

VOCABULARY



Match the countries and the flags. Then listen and check your answers.

- a. Australia
- c. Canada
- e. Mexico
- g. Thailand

- b. Brazil
- d. Germany
- f. South Korea
- h. the US



PAIR WORK Ask your partner's name and country.

What's your name?

I'm Minjun

Where are you from?

I'm from South Korea. How about you?

VOCABULARY TIP

Put words into groups.

> Countries Australia Brazil Canada

CONVERSATION



Complete the conversation. Then watch and check your answers. Practice the conversation with a partner.

c. Fine a. history **b.** How are you Lily Hey, Adam! 1 2 Adam , thanks. And you? I'm good. This is my friend Amy. Lily Nice to meet you, Amy. Adam Nice to meet you, too, Adam. Amy Amy's from Toronto. Lily Oh, you're Canadian! Nice! Are you a student here? Adam Yes, I'm studying 3 . Where are you from, Adam? Amy I'm from San Diego, California. Adam Oh, California. Also nice! Amy

PAIR WORK Practice the conversation again. Use the ideas below.

1	2	3
How are things	Things are great	literature
How's it going	Not bad	math

OVER TO YOU Work in groups. Make a video of your conversation. Introduce yourselves.

Student A Introduce Student B to Student C.

Students B and C Greet each other and ask questions about what you study.



LANGUAGE PRACTICE



Statements and que	estions with <i>be</i>	Grammar Reference page 114		
I'm a student.	l am → l'm	I'm not a teacher.		
You're from Mexico.	you are → you're	You aren't from Brazil. are not → aren't		
He's from South Korea.	he is → he's	He isn't from Thailand. is not → isn't		
She's from Canada.	she is → she's	She isn't from the US.		
We're students.	we are → we're	We aren't students.		
They're from the US.	they are → they're	They aren't from Australia.		
Are you a student?	Yes, I am.	No, I'm not.		
Is he / she a teacher?	Yes, he / she is.	No, he / she isn't.		
What's your name?	What is → What's			
Where are you from?	I'm from Germany.			
How are you?	I'm fine.			
How old are you?	I'm 18.			

Match the questions and answers.

1. What are your names?	a. I'm from Brazil.
2. How old is he?	b. I'm fine, thanks. And you?
3. Where are you from?	c. No, she isn't. She's my sister.
4. Are you from Mexico?	d. No, I'm from Argentina.
5. Is she your girlfriend?	e. He's Andrew, and I'm Nancy.
6. How are you?	f. He's 21.

PAIR WORK Put the lines in the correct order. Then use information about you and practice the conversation with a partner.

A	В	
Nice to meet you, too.	Yes, I am. And you? Are you a student?	
My name's	Nice to meet you,	
Hi! Are you a student?	My name's What's your name?	
Yes, I am. What's your name?		

PRONUNCIATION Syllable stress



Listen. Notice the stress in each word and circle it.

- **1.** Ad• am
- **3.** Me xi co
- **5**. Ca na da
- 2. To ron to 4. Ko re a 6. stu dent



2 Listen again and repeat. Which words have the same syllable stress?

LISTENING


BEFORE YOU LISTEN Look at the picture. What do you see?



 Can you repeat that? What's her name? 	5. Where are we?6. What's your name?
3. Where are you from?	7. Where is that?
4. Where are they from?	8. Can you say that again?
Listen again and answer the question: 1. What's the teacher's name?	
2. Where's the teacher from?	4. Where is Tomas from?







1 4	LISTENING PLUS Listen to more of the conversation. Choose (✓) <i>True</i> or <i>False</i> .	True	False
	1. Tomas and Yuko meet a student from Germany.		
	2. Sophia is from the capital city of her country.		
	3. Tomas makes a mistake with the name of the Japanese student.		
	4. Sophia doesn't know the name of the teacher.		