

STUDENT'S BOOK | BEGINNER



HELEN STEPHENSON

JOHN HUGHES

PAUL DUMMETT

# Contents

Unit	Grammar	Vocabulary	Real life			
Hello pages 9–20	be: I + am, you + are be: he/she/it + is my, your	the alphabet countries and nationalities numbers 1–10 greetings in the classroom	classroom language			
VIDEO: My top ten pl	notos page 18 ▶ REVIEW page	e 20				
Holidays pages 21–32	be: we/they + are be: negative forms be: questions and short answers a/an plural nouns	days of the week numbers 11–100 colours word focus: <i>in</i> car hire	personal information			
VIDEO: A holiday in A	Australia page 30 ► REVIEW p	page 32				
Family and friends pages 33-44	his, her, its, our, their possessive 's irregular plural nouns	family people months special occasions	special occasions giving and accepting presents			
VIDEO: Chinese New	Year in London page 42 ▶ RE	VIEW page 44				
Cities pages 45–56	prepositions of place (1) this, that, these, those question words	places in a town the time word focus: <i>at</i> snacks	buying snacks			
VIDEO: Where's that?	page 54 ► REVIEW page 56					
My things pages 57–68	can/can't can questions and short answers have/has be + adjective adjective + noun	abilities possessions technology money and prices	shopping			
VIDEO: What's your favourite gadget? page 66 ► REVIEW page 68						
We love it!	like like questions and short answers he/she + like object pronouns	sports interests food opinion adjectives	suggestions			
VIDEO: At the market	page 78 ▶ REVIEW page 80					

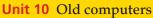
Pronunciation	Listening	Reading	Speaking	Writing
word stress questions	introductions phone numbers	a description of two people an article about international phone calls from New York	introductions a quiz greeting people	text type: an identity card writing skill: capital letters (1)
we're, they're isn't, aren't be: questions and short answers plural nouns syllables	a description of a place a conversation about a holiday	a description of photos of a trip a conversation about a holiday a quiz about holiday places	holiday photos on holiday general knowledge	text type: a form writing skill: capital letters (2)
possessive 's linking with <i>in</i> intonation	a description of a family from Mexico a conversation about a family from Iraq a description of good friends	a description of a family from Scotland an article about important days	my family people and their things celebrations around the world	text type: a greetings card writing skill: contractions
th /ð/ linking with can	a description of Astana tourist information	describing places a description of two famous towers an article about time zones	locations famous places days and times	text type: a text message writing skill: <i>and</i>
can/can't have/has numbers	a profile of Yves Rossy an interview with a robot expert people talk about their interesting things	an article about robots and people a blog about technology	my abilities my things my favourite piece of technology	text type: an email writing skill: <i>but</i>
do you ? likes, doesn't like intonation	a description of a sport in South Africa an interview with a man about sport	an article about sport a profile of a TV presenter an article about street food	a sports survey a puzzle food	text type: short messages writing skill: punctuation and sentence structure

Unit	Grammar	Vocabulary	Real life		
Daily life pages 81–92	present simple <i>llyoulwelyoulthey</i> prepositions of time present simple questions <i>llyoulwelyoulthey</i> present simple <i>Wh</i> - questions	routines hobbies weather problems	problems		
VIDEO: The elephants	s of Samburu page 90 ▶ REVIE	W page 92			
Work and study pages 93–104	present simple he/she/it present simple questions he/she/it frequency adverbs	job activities education	on the phone		
	Tube page 102 ▶ REVIEW pag	e 104			
Travel pages 105–116	there is/are there is/are negative and question forms imperative forms	clothes hotel rooms travel hotels	requests		
VIDEO: The people of	the reindeer page 114  REVI	EW page 116			
Famous people pages 117-128	be: was/were be: was/were negative and question forms regular past simple verbs	dates describing people activities	apologizing		
VIDEO: Old computer	rs page 126 ► REVIEW page	128			
True stories pages 129–140	irregular past simple verbs past simple negative and question forms past simple <i>Wh</i> - questions	life events word focus: <i>get</i> time expressions	talking about the past		
VIDEO: True stories? page 138 ► REVIEW page 140					
12 The weekend pages 141–152	present continuous present continuous questions and short answers present continuous for the future prepositions of place (2) tense review	rooms in a house times and places	offers and invitations		
VIDEO: A day in the l	ife of a lighthouse keeper page 15	50 ► REVIEW page 152			

COMMUNICATION ACTIVITIES page 153 ► GRAMMAR SUMMARY page 158 ► AUDIOSCRIPTS page 182

Pronunciation	Listening	Reading	Speaking	Writing
intonation in questions sentence stress	a description of the Holi festival interviews about hobbies with friends	an article about a day in China an article about the seasons of the year	my partner and I a survey about hobbies activities in different seasons	text type: a profile writing skill: paragraphs
-s and -es verb endings /s/ and /z/	an interview about a man's job an interview about an unusual school	an article about jobs on the London Underground an article about a job in tiger conservation	jobs things we usually do animals	text type: an email writing skill: spelling: double letters
there are I'd like, We'd like	four people talking about travel a conversation about a trip to Cape Town	an article about things in people's suitcases an article about a trans- Siberian trip	things in my suitcase hotels travel tips	text type: travel advice writing skill: <i>because</i>
was/were weak forms sentence stress	a profile of Ayrton Senna a radio programme about people we remember	a quiz about 'firsts' in exploration an article about the first people in the American continents	dates and events people in my past who was he/she?	text type: an email writing skill: expressions in emails
-ed regular past simple verbs did you ? didn't	a story from Timbuktu, Mali an interview with a woman from New Orleans	an article about an unusual discovery a story about an adventure in Madagascar	true or false? last week and last year one day last week	text type: a life story writing skill: <i>when</i>
going and doing would you ?	three people talk about weekend activities a description of a family in Indonesia	a short message about next weekend an article about helping people at the weekend	my photos next weekend a special weekend	text type: a thank you note writing skill: spelling: verb endings

# Life around the world – in 12 videos





Find out about computers from the 1980s.

#### Unit 6 At the market



Meet people at a market in an English city.

USA

#### **Unit 8** The London Tube

Meet a Tube driver at work.

A video quiz about four cities.

#### Unit 4 Where's that?

Unit 12 A day in the life of a lighthouse keeper



At the lighthouse at Cabo Polonio, Uruguay.

Unit 3 Chinese New Year in London


Find out about street celebrations.


Urugua



































# Unit 1 Hello



### FEATURES

### 10 People

People from National Geographic

### 12 People and places

Photos from National Geographic

# 14 Phone calls from New York

Phone calls from New York

### **18** My top ten photos

A video about National Geographic photos

- 1 ▶1 Look at the photo. Listen and read. Hello! I'm David.
- **2** Listen again and repeat.
- **3** Say your name.

  Hello! I'm \_\_\_\_\_\_.
- **4** Work in pairs.

Hello! I'm Dani.

Hello! I'm Lee.

# 1a People

## Listening

1 2 Listen and read.

1

D: Hello. I'm David.

M: Hi. I'm Mireya.

D: Mireya Mayor?

M: Yes.

2

D: Hi! I'm David Doubilet.

M: Hello.

D: Oh! You're Mireya!

M: Yes. I'm Mireya Mayor.

3

D: Hello. I'm David Doubilet.

M: I'm Mireya.

D: Mireya?

M: Yes. M-I-R-E-Y-A.

D: Hi. Nice to meet you.

### NATIONAL GEOGRAPHIC PEOPLE





## Vocabulary the alphabet

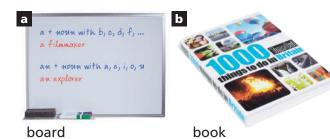
2 \(\bigsize\) Listen and repeat.

Aa	Bb	Cc	Dd	Ee	Ff	Gg
Hh	li	Jj	Kk	Ll	Mm	Nn
Oo	Рр	Qq	Rr	Ss	Tt	Uu
Vv	Ww	Xx	Υv	Zz		

3 \( \sum\_4 \) Say the letters. Listen. Write the letters.

А	В	F	I	0	Q	R
Н	C	L				
	D					
			ı			

4 **D** 5 Listen and repeat.



C



d



е





window

**5** Work in pairs.

Student A: Say the letters. Student B: Say the word.

C-H-A-I-R

chair

ves

6 \( \) 6 Listen. Write the names.

1	
2	
3	
4	

**7** Work in pairs. Student A: Spell your name.

Student B: Write the name.

## Grammar be: I + am, you

+ are

#### **▶** *BE: I + AM, YOU + ARE*

I'm	Alex.
You're	Mireya

(I'm = I am, You're = You are)

Now look at page 158.

**8** Write *I* or *You*.

S: Hello.	'm Sandra.
K: Hi!	
S: Oh!	're Kim!
K∙ Yes	'm Kim Smith

## Speaking \_my life

9 7 Listen and read. Speak to other students.

Hi, I'm Carlos.


Hello. I'm Sonia. Nice to meet you, Carlos.

Nice to meet you, Sonia.

door

# 1b People and places

## PEOPLE AND PLACES





## Reading

- 1 **B** Read and listen.
- **2** Write the words in the table.

	Photo 1	Photo 2
Name	Katya	
Country		
Nationality		South African

# Vocabulary countries and nationalities

**3** Write the words in the table. Listen and check.

Egyptian Mexico Spanish the United States

	Country	Nationality
1	Brazil	Brazilian
2	Egypt	
3	Italy	Italian
4		Mexican
5	Russia	Russian
6	South Africa	South African
7	Spain	
8	the United Kingdom	British
9		American
10	Vietnam	Vietnamese

#### 4 Pronunciation word stress

▶ 10 Listen and repeat the countries. Copy the stress.

Brazil



### Grammar be: he/she/it + is

► BE: HE/SHE/IT + IS

He from Russia.
She is Russian.
It in Russia.

(He's, She's, It's = He is, She is, It is)

Now look at page 158.

**5** Look at the photos. Write *He is, She is* or *It is*.









1	Tran is from Hano	i	in
	Vietnam.	Vietname	se.
2	Juan is from Sevill	e	in
	Spain.	Spanish.	
3	Krishnan is from (		
	in the United State	es	
	American.		
4	Marina is from Mi	lan.	in
	Italy. It	alian.	

**6** Write the information. Show your partner.

	You
Name	
Place	
Country	
Nationality	

**7** Tell the class about your partner.

This is Kira. She's from France. She's French.

## **Vocabulary numbers 1–10**

8 11 Write the numbers (1–10). Listen and repeat.

0 zero	four	eight
one	five	nine
two	six	ten
three	seven	

9 12 Look at the table in Exercise 3. Listen. Say the country.

'seven' Spain

**10** Look at the table in Exercise 3. Listen. Say the number.


> 'Spain' seven

### Speaking \_my life

**11** Nork in pairs. Do the quiz. Listen and check.

Baseball is Russian.

False. It's American.



**12** Work in pairs. Write an 'Around the world' quiz. Write four sentences. Test the class.

# 1c Phone calls from New York

## Reading

- **1** Read *Phone calls from New York* on page 15. <u>Underline</u> four countries.
- **2** Read again. Write the names.

1	is a teacher.
2	is Mexican.
3	is from Canada.
4	is Indian.

### Listening

- 3 ► 15 Listen to Anne-Marie. Tick (✓) the phone number (a or b).
  - a 718 730 7121 b 718 760 7101
- 4 16 Listen to Nelson. Write.
  - 1 work phone number2 home phone number

### **Grammar** my, your

#### MY, YOUR

What's **your** phone number? **My** phone number is 718 760 7101.

Now look at page 158.

Write my or your.
R: Hi. 1 \_\_\_\_\_ name's Ramon.
N: Hello. I'm Nelson.
...
N: Ramon, what's 2 \_\_\_\_\_ phone number?
R: 3 \_\_\_\_\_ work number is 917 275 6975.
N: Thanks. What's 4 \_\_\_\_\_ mobile number?
R: It's 917 398 9763.
N: Thanks.

**6** Work in pairs. Ask and answer questions.







work number



home number

## **Vocabulary** greetings

**7** Write the expressions in the correct places. Listen and repeat.

Bye Hello





8 Listen to two conversations. Write the numbers (1 or 2).

Bye, Anne-Marie.
Fine, thanks. And you?
Good morning, Ramon.
How are you?
I'm OK.
Goodnight, Ramon.

9 19 Listen and repeat the conversations.

## **Speaking** If my life

**10** Practise the conversations in Exercise 8 with your class.

Good afternoon, Vicente. How are you?



#### PHONE CALLS FROM NEW YORK TOP TEN COUNTRIES

▶ 20





I'm in New York. I'm Mexican. My family is in Mexico.



My name's Nelson. I'm Brazilian. I'm a teacher. I'm in New York. My family is in Brazil.

# 1d What's this in English?

## **Vocabulary** in the classroom

1 21 Listen. Write the words.

















2 22 Listen to the words from Exercise 1 and repeat.

8

**3** Work in pairs. Point to a photo in Exercise 1. Ask and answer questions.

What's this in English?	It's a
Can you spell it	? Yes
Thanks.	

## Real life classroom language

- 4 23 Listen. Look at the classroom language box.
- 5 23 Listen again. Write T (teacher) or S (student).

#### CLASSROOM LANGUAGE

Good afternoon, everyone. T Sit down, please. Open your books. Look at page six. Sorry I'm late. Can you repeat that, please? I don't understand. Can you spell it, please? What's this in English? Do Exercise seven at home. See you next time.

### 6 Pronunciation questions

- a 24 Listen and repeat the questions from the classroom language box.
- **b** Look at the audioscript on page 182. Practise conversations 4, 6 and 7.
- **7** Work in pairs. Write the words. Practise the conversations.

T	1: Good morning.	I'm late
	S: That's OK. Sit dow	n,
2	S: Can you	that, please?
	T: Yes. Look at	ten.
3	T: Look at the photo.	
	S: I don't .	

# 1e My ID

## Writing an identity card

- 1 Look at the ID card and find:
  - 1 the name of the company
  - 2 the name of the visitor



- 2 Writing skill capital letters (1)
- **a** <u>Underline</u> the capital letters on the ID card.

**Nelson Pires** 

Rio de Janeiro

**b** Write these words in the table.

Brazil

Brazilian

Portuguese

· · · · · · · · · · · · · · · · · · · ·	
a city	London
a country	the United Kingdom
a language	English
a name	Alex Treadway
a name	

**British** 

- Rewrite the sentences with the correct capital letters.
  - 1 santiago is in chile.
  - 2 maya davis is a teacher.
  - 3 I'm chinese.

a nationality

- 4 He's from tokyo.
- 5 She's from canada.
- 6 I speak french.


- **3** Complete the ID cards with the information. Use capital letters.
  - dublin sean booth



american cathy johnson



paris bangkok sydney jan sastre



- **4** Write your ID card.
- **5** Work in pairs. Check your partner's card. Check the capital letters.