#### CAMBRIDGE

# 

### WORKBOOK STARTER

#### with Online Practice

Herbert Puchta, Jeff Stranks & Peter Lewis-Jones



## WORKBOOK STARTER

Herbert Puchta, Jeff Stranks & Peter Lewis-Jones



#### Acknowledgements

The authors and publishers acknowledge the following sources of copyright material and are grateful for the permissions granted. While every effort has been made, it has not always been possible to identify the sources of all the material used, or to trace all copyright holders. If any omissions are brought to our notice, we will be happy to include the appropriate acknowledgements on reprinting.

#### Corpus

Development of this publication has made use of the Cambridge English Corpus (CEC). The CEC is a computer database of contemporary spoken and written English, which currently stands at over one billion words. It includes British English, American English and other varieties of English. It also includes the Cambridge Learner Corpus, developed in collaboration with Cambridge English Language Assessment. Cambridge University Press has built up the CEC to provide evidence about language use that helps to produce better language teaching materials.

#### **English Profile**

This product is informed by the English Vocabulary Profile, built as part of English Profile, a collaborative programme designed to enhance the learning, teaching and assessment of English worldwide. Its main funding partners are Cambridge University Press and Cambridge English Language Assessment and its aim is to create a 'profile' for English linked to the Common European Framework of Reference for Languages (CEF). English Profile outcomes, such as the English Vocabulary Profile, will provide detailed information about the language that learners can be expected to demonstrate at each CEF level, offering a clear benchmark for learners' proficiency. For more information, please visit www.englishprofile.org

#### **Cambridge Dictionaries**

Cambridge dictionaries are the world's most widely used dictionaries for learners of English. The dictionaries are available in print and online at dictionary.cambridge.org. Copyright © Cambridge University Press, reproduced with permission.

#### The publishers are grateful to the following for permission to reproduce copyright photographs and material:

T = Top, B = Below, L = Left, R = Right, C = Centre, B/G = Background

p. 5 (TL): Peshkova / Getty Images; p. 5 (TL): © Michael Dwyer / Alamy; p. 5 (TL): © Rrrainbow / Alamy; p. 5 (TL): © Zoonar GmbH / Alamy; p. 5 (TL): Foodcollection / Getty Images; p. 5 (TL): © RTimages / Alamy; p. 5 (TL): © The Picture Pantry / Alamy; p. 5 (TL): fStop Images / Getty Images; p. 5 (TL): © Tetra Images / Alamy; p. 5 (TL): © YAY Media AS / Alamy; p. 5 (TL): vsl / Shutterstock; p. 5 (BL): © Ivan Vdovin / Alamy; p. 5 (BL): © Tom Grundy / Alamy; p. 5 (BL): © Tetra Images / Alamy; p. 5 (BL): © russ witherington / Alamy; p. 5 (BL): © Nadiya Teslyuk / Alamy; p. 6 (TR): Jose Luis Pelaez Inc / Getty Images; p. 6 (BR): © TongRo Images / Alamy; p. 7 (TL): koya79 / Getty Images; p. 7 (TL): © Archideaphoto / Alamy; p. 7 (TL): © RTimages / Alamy; p. 7 (TL): Datacraft Co Ltd / Getty Images; p. 7 (TL): © Dmitry Rukhlenko / Alamy; p. 7 (TL): Hemera Technologies / Getty Images; p. 7 (TL): © Anton Starikov / Alamy; p. 7 (TL): © aviv avivbenor / Álamy; p. 7 (BL): © Héctor Sánchez / Alamy; p. 7 (BL): © Zoonar GmbH / Alamy; p. 7 (BR): © Robert Fried / Alamy; p. 7 (BR): Siri Stafford / Getty Images; p. 10 (BL): © Radius Images / Alamy; p. 11 (BL): filipefrazao / Getty Images; p. 11 (BL): © PHOVOIR / Alamy; p. 11 (BL): © wareham.nl (sport) / Alamy; p. 11 (BL): © E.D. Torial / Alamy; p. 11 (BL): © Zoonar GmbH / Alamy; p. 11 (BL): STOCK4B/ Getty Images; p. 13 (TR): © wiba / Alamy; p. 13 (TR): © HolgerBurmeister / Alamy; p. 14 (CR): © James Davies / Alamy; p. 14 (CR): AFP / Getty Images; p. 15 (TR): Kali Nine LLC / Getty Images; p. 15 (TR): Kali Nine LLC / Getty Images; p. 15 (TR): omgimages / Getty Images; p. 16 (TL): Laurence

Cartwright Photograph/ Getty Images; p. 16 (TL): © Bloomimage/Corbis; p. 16 (TL): Juanmonino/ Getty Images; p. 16 (TL): © Tetra Images / Alamy; p. 16 (TL): PeopleImages.com / Getty Images; p. 17 (TL): Kai\_Wong / Getty Images; p. 17 (TL): Lya\_Cattel/ Getty Images; p. 17 (TL): Thierry Levenq / Getty Images; p. 17 (TL): © Horizon Images/Motion / Alamy; p. 19 (TL): © Imagestate Media Partners Limited - Impact Photos / Alamy; p. 22 (CR): © ZUMA Press, Inc. / Alamy; p. 24 (TL): © age fotostock / Alamy; p. 27 (CL): Ron Levine / Getty Images; p. 27 (TL): © Katrina Brown / Alamy; p. 27 (TR): Hill Street Studios / Getty Images; p. 31 (CR): © Archideaphoto / Alamy; p. 31 (CR): © Y H Lim / Alamy; p. 31 (CR): Charlie Dean / Getty Images; p. 31 (CR): Christopher Steer / Getty Images; p. 31 (CR): PhotoAlto / Laurence Mouton / Getty Images; p. 31 (CR): Maciej Toporowicz, NYC/ Getty Images; p. 32 (TR): © Eric Audras/Onoky/ Corbis; p. 37 (TR): Paul Bradbury / Getty Images; p. 40 (TR): © Image Source / Alamy; p. 41 (TR): © OJO Images Ltd / Alamy; p. 44 (BR): © Danny Smythe / Alamy; p. 44 (BR): flyfloor / Getty Images; p. 44 (BR): satori13/ Getty Images; p. 44 (BR): © Art Directors & TRIP / Alamy; p. 44 (BR): © Y H Lim / Alamy; p. 51 (TR): © Victorio Castellani / Alamy; p. 51 (TR): John Rowley/ Getty Images; p. 54 (TR): Andresr / Shutterstock; p. 54 (TR): © debbiewibowo / RooM the Agency / Corbis; p. 54 (TR): © Beau Lark/Corbis; p. 54 (TR):© Image Source / Corbis; p. 55 (TR): Tetra Images / Getty Images; p. 59 (TR): Luna Vandoorne / Shutterstock; p. 61 (BL): © Radius Images / Alamy; p. 63 (BR): Tetra Images / Getty Images; p. 66 (TL): © RTimages / Alamy; p. 67 (CL): © Michael Burrell / Alamy; p. 68 (CR): © Action Plus Sports Images / Alamy; p. 68 (CR): © Bob Daemmrich / Alamy; p. 69 (TR): Gerville Hall / Getty Images; p. 69 (TR): Ken Reid / Getty Images; p. 70 (BL): © RTimages / Alamy; p. 76 (TR): Hero Images / Getty Images; p. 77 (BL): Westend61 / Getty Images; p. 85 (CL): © Finnbarr Webster / Alamy; p. 85 (CL): © Edd Westmacott / Alamy; p. 85 (CL): © Elena Butinova / Alamy; p. 85 (CL): © HERA FOOD / Alamy; p. 85 (CL): © Keith Leighton / Alamy; p. 85 (CL): © Indigo Photo Agency / Alamy; p. 85 (CL): © Keith Leighton / Alamy; p. 85 (CL): © LAMB / Alamy; p. 85 (CL): © D. Hurst / Alamy; p. 85 (CL): © Nikreates / Alamy; p. 85 (CL): © Miles Davies / Alamy; p. 86 (TR): Pamela Moore / Getty Images; p. 86 (TR): Tetra Images / Getty Images; p. 86 (TR): valmas / Getty Images; p. 86 (TR): Karly Pope / Getty Images; p. 86 (TR): raphotography/ Getty Images; p. 86 (CR): © imageBROKER / Alamy; p. 88 (BL): Jacobs Stock Photography / Getty Images; p. 90 (BL): © Mike Blenkinsop / Alamy; p. 91 (TR): © GL Archive / Alamy; p. 95 (TL): © AF archive / Alamy; p. 95 (TR): © AF archive / Alamy; p. 96 (TL): © Pictorial Press Ltd / Alamy; p. 97 (CL): © Pierre Auguste Renoir / Getty Images; p. 97 (CR): © Chris Hellier / Alamy; p. 99 (BR): Andersen Ross / Getty Images; p. 101 (TR): Izabela Habur / Getty Images; p. 104 (CR): The Indianapolis Fire Department; p. 104 (CR): BPM Media; p. 105 (BL): © Stocktrek Images. Inc / Alamy; p. 105 (BL):© Arterra Picture Library / Alamy; p. 105 (BL): © Stocktrek Images, Inc. / Alamy; p. 106 (CR): © PhotoAlto sas / Alamy; p. 107 (Top): Science Photo Library - MARK GARLICK/ Getty Images; p. 107 (Top): Denis Kozlenko / Getty Images; p. 107 (Top): Raul\_Wong / Getty Images; p. 112 (CR): © Cultura Creative (RF) / Alamy; p. 112 (CR): Grant Faint / Getty Images; p. 114 (TL): kyoshino / Getty Images; p. 117 (DR): Stephen Saks / Getty Images.

Cover photographs by: (L): ©Tim Gainey/Alamy Stock Photo; (R): ©Yuliya Koldovska/Shutterstock.

#### The publishers are grateful to the following illustrators:

Christos Skaltsas (hyphen) 6, 8 (L), 10, 26, 28, 35 (L), 38, 39 (R), 43, 46, 50, 52, 56, 57, 59, 60, 64, 65, 67, 70, 71, 75, 84, 94, 103, 109, 111 and Zaharias Papadopoulos (hyphen) 8 (R), 12, 16, 20, 35 (TR), 39 (L), 44, 48, 58, 92, 112

The publishers are grateful to the following contributors:

hyphen: editorial, design and project management; Leon Chambers: audio recordings; Karen Elliott: Pronunciation sections; Matt Norton: Get it right! exercises

#### CONTENTS

4

#### Welcome

UNIT 1 One world	10
Grammar Vocabulary Reading Writing Listening Sum it up	10 12 14 15 16 17
UNIT 2 I feel happy	18
Grammar Vocabulary Reading Writing Listening Exam skills: Reading <b>Consolidation 1 &amp; 2</b>	<ol> <li>18</li> <li>20</li> <li>22</li> <li>23</li> <li>24</li> <li>25</li> <li>26</li> </ol>
UNIT 3 Me and my family	28
Grammar Vocabulary Reading Writing Listening Sum it up	28 30 32 33 34 35
UNIT 4 In the city	36
Grammar Vocabulary Reading Writing Listening Exam skills: Listening <b>Consolidation 3 &amp; 4</b>	36 38 40 41 42 43 <b>44</b>
UNIT 5 In my free time	46
Grammar Vocabulary Reading Writing Listening Sum it up	46 48 50 51 52 53
UNIT 6 Friends	54
Grammar Vocabulary Reading Writing Listening Exam skills: Writing <b>Consolidation 5 &amp; 6</b>	54 56 58 59 60 61 <b>62</b>

Pronunciation page 118

Grammar reference page 122

UNIT 7 Sporting life 64 Grammar 64 Vocabulary 66 Reading 68 Writing 69 Listening 70 Sum it up 71 UNIT 8 Dance to the music Grammar 72 Vocabulary 74 Reading 76 77 Writing Listening 78 Exam skills: Reading 79 Consolidation 7 & 8 80 UNIT 9 Would you like dessert? Grammar 82 Vocabulary 84 Reading 86 Writing 87 Listening 88 Sum it up 89 UNIT 10 High flyers Grammar 90 Vocabulary 92 Reading 94 Writing 95 Listening 96 Exam skills: Listening 97 Consolidation 9 & 10 98 Grammar 100 Vocabulary 102 104 Reading Writing 105 106 Listening 107 Sum it up UNIT 12 Getting about Grammar 108 Vocabulary 110 Reading 112 Writing 113 Listening 114 Exam skills: Reading and Writing 115 Consolidation 11 & 12 116

Irregular verb list page 128

# WELCOME

#### The alphabet

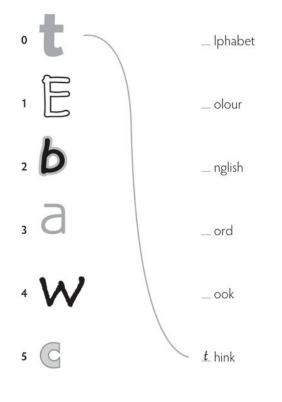
1 Listen and write the names and the cities.

#### Names

- 0 Harry
- 1 \_\_\_\_
- 2 \_\_\_\_\_
- 3 \_\_\_\_
- 4 \_\_\_\_\_
- 5 \_\_\_\_


#### Cities

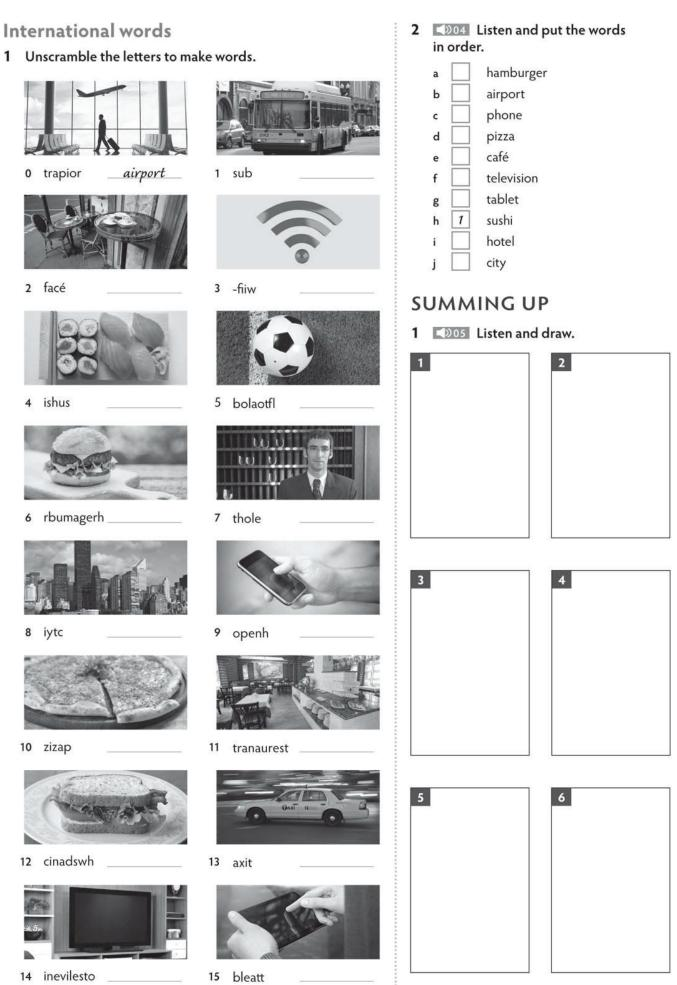
- 1 \_\_\_\_\_
- 2 \_\_\_\_
- 3 \_\_\_\_
- 4 \_\_\_\_\_
- 5 \_\_\_\_\_
- 6 \_\_\_\_\_
- 2 Match to make the words.



#### Colours

1 Listen and write the colours. Then colour.





14 inevilesto

5

#### Articles: a and an

#### 1 Circle the correct options.

- 0 a lanorange bus
- 1 *a / an* Italian city
- 2 *a | an* American TV
- 3 *a | an* white tablet
- 4 *a | an* English actor
- 5 *a | an* hamburger
- 6 *a | an* black taxi
- 7 *a / an* phone
- 8 *a | an* grey airport
- 9 *a / an* red bus
- 2 Write the words in the list in the correct columns. How many more words can you write?


actor | airport | apple | <del>city</del> | hamburger hotel | orange | TV

a	an	
city		

#### The day

1 Look at the pictures and complete the phrases.





- 0 Good morning
- 1 Good \_\_\_\_





- 2 Good \_\_\_\_
- 3 Good \_\_\_\_

#### Saying Hello and Goodbye

#### 1 Write the words in the list under the pictures.

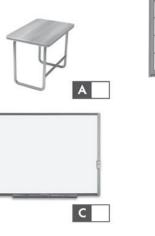
Bye | Good afternoon | Good evening | Good morning | Good night | Hello | Hi | See you



Hello

#### **Classroom objects**

- 1 Match the pictures with the words in the list. Write 1–10 in the boxes.
  - 1 book | 2 chair | 3 computer | 4 desk 5 door | 6 pen | 7 pencil | 8 projector
  - 9 board | 10 window







В

в

н





2 Find the words from Exercise 1 in the word search.

W	В	1	т	т	В	0	Α	R	D
L	В	0	V	Ν	0	W	т	0	Ρ
Ν	0	1	R	Q	0	М	Κ	т	Ε
D	Ρ	Y	т	D	К	В	L	С	Ν
0	L	S	т	В	Ζ	К	S	Е	D
W	Ν	۷	м	T	Q	G	J	J	U
Е	S	R	Е	т	U	Ρ	М	0	С
Х	J	0	۷	С	Н	А	T	R	Z
L	R	0	L	Т	С	Ν	Ε	Ρ	м
G	S	D	н	Х	Е	К	L	Q	В

#### SUMMING UP

1 Dog Put the dialogues in order. Then listen and check.

#### Dialogue 1

1 CONNOR	Good morning, Mr Davis.
	I'm fine. And you?
MR DAVIS	Hello, Connor. How are you?
MR DAVIS	l'm great, thanks.
Dialogue 2	
LEWIS	reah, have a good day.
LEWIS	Bye, Paula.
PAULA	Bye, Lewis. See you later.
Dialogue 3	
LUCY	I'm fine, thank you.
LUCY	Bye, Mrs Edwards.
1 LUCY	Good afternoon, Mrs Edwards.
MRS EDWA	RDS Good. I'll see you in class.
MRS EDWA	RDS Hello, Lucy. How are you?

#### 2 Write short dialogues.

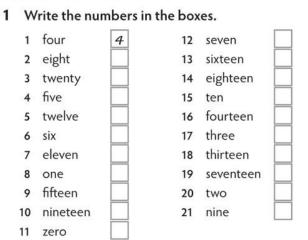


OLIVIA	Hello.
JIM	
BRIAN	
OLIVIA	



TIM DAD

#### Numbers 0-20



#### **Plural nouns**

1 How many? Find, count and write the plurals. book | chair | child | computer | door | man pencil | pen | phone | window | woman



men

0	eight	

- 1 three
- 2 seven
- 3 fifteen
- 4 eighteen
- 5 two
- 6 one
- 7 zero
- 8 twelve
- 9 four 10 six

Classroom language

1 Circle the correct options.



Close your books. IWhat does this mean?



1 Put up your hand. I Close your books.





- 2 Listen. / That's right.
- 3 Work with a partner. / That's wrong.



4 Listen. / Look at the picture.



5 Work with a partner. I Put up your hand.



6 Open your books. / Look at the picture.

2 Listen and write the numbers.

a \_\_\_\_\_thirty-four\_\_\_\_

b

C

d

e

f

g

h

i

i

k

#### Numbers 20-100

#### 1 Write the numbers.

- 70 0 seventy
- 1 thirty
- 2 forty
- 3 ninety
- 4 a hundred
- 5 fifty
- 6 twenty
- 7 sixty 8 eighty
- 9 thirty-four
- 10 sixty-eight
- 11 twenty-one
- 12 ninety-nine
- 13 fifty-three

#### Messages

1 Listen to the messages and circle) the correct options.

#### Message 1

#### Message 2

Hi, Luke

Message from Paul <sup>1</sup>Jones / James.

His house number is 27/8.

The bus number is  ${}^{3}8/9$ .

His phone number is <sup>4</sup>0987868758 / 0987886758.

#### Hi, Debbie Message from <sup>5</sup>Claire / Clare <sup>6</sup>Green / Greene. Her house number is 744 / 34. The bus number is 815/16. Her phone number is 01244 97564453 / 5634453.

#### SUMMING UP

#### 1 Listen and complete the messages. Message 1

Hi, Martin		
Message from Mr <sup>o</sup> Cleve	erly	
His house number is 1		
The bus number is <sup>2</sup>		
His phone number is 3		


#### Message 2

Hi, Chloe	
Message from Jane <sup>4</sup>	
Her house number is 5	
The bus number is 6	
ter phone number is <sup>7</sup>	

# 1 ONE WORLD

#### GRAMMAR

- Question words SB page 14
- ★★★ Complete the sentences with the correct question words.



- 2 ★★★ Write answers to the questions in Exercise
   1 so they are true for you.
  - 0 My name is
  - 1 \_\_\_\_\_
  - 2
  - 3
  - 4
    - Pronunciation

/h/ or /w/ in question words Go to page 118. 3 ★★★ Look at the pictures and circle the correct words.



0 He I She / It is happy.



1 We / You / I are friends.



2 They / We / You are Japanese.



4 1/She / We am Carla.

3 She / He / It is eleven.







- 5 We / They / You are Fred.
- 6 We / You / They are sisters.
- 7 *1 | It | You* is the Brazilian flag.

- to be SB page 15
- 4 ★★★ Complete the table with the words in the list.

am | are | are | are | is | is | is

0	ат	Paul.
1 You		13.
2 He		happy.
3 She		from Mexico.
4 lt		Japanese.
5 We		sisters.
6 They		friends.

#### 6 \*\*\* Rewrite the sentences using short forms.

- 0 It is a Turkish flag. It's a Turkish flag.
- 1 She is Russian.
- 2 You are a good friend.
- 3 They are British.
- 4 We are from London.
- 5 I am Paul. What is your name?
- 6 He is 12 today.

5 \*\*\* Complete the sentences with the verb to be. Use short forms.



0 You <u>'re</u> Russian.



1 I Portuguese.



2 We \_\_\_\_\_ Mexican.



3 They \_\_\_\_\_ Brazilian.



4 He \_\_\_\_\_ Spanish.



5 She \_\_\_\_\_ American.

#### GET IT RIGHT! 🧿

Subject-verb agreement with be

- We use the form of *be* that agrees with the subject.
- ✓ They are from Italy.
- X They is from Italy.

#### Correct the sentences.

- 0 There are a beautiful beach. There is a beautiful beach.
- 1 The lessons is for two hours.
- 2 It are cold today.
- 3 Are the English player good?
- 4 We's from France.
- 5 My favourite country are the USA.

#### VOCABULARY

